

## **PLATE - W 750 MM - 6.0 KW**

**MODEL:** GS7



Whether you're cooking eggs, bacon, burgers or vegetables, the versatile Silverlink 600 Electric Griddle won't let you down. It features two separately controlled heat zones, which give you the option of operating either zone independently to provide a smaller cooking area during quiet periods as well as offering versatility when cooking two separate meals simultaneously. The two-zone system is designed to give you maximum flexibility during service. The griddle, perfect for cafes, pubs and restaurants, is also thermostatically controlled to give accurate temperatures during the cooking process for consistent results.

#### **SILVERLINK 600**

#### PRODUCT OPTIONS AND ACCESSORIES

- SB7 750 GRIDDLE SPLASHB
- CC7 Lincat Silverlink 600 Free-standing Ambient Open-Top Pedestal with Doors - W 750 mm
- CN7 Lincat Silverlink 600 Free-standing Ambient Open-Top Pedestal without Doors - W 750 mm
- SLS7 Lincat Silverlink 600 Free-standing Floor Stand for units W 750
- HC7 Lincat Silverlink 600 Free-standing Heated Open-Top Pedestal with Doors - W 750 mm - 0.5 kW
- HCL7 Lincat Silverlink 600 Free-standing Heated Pedestal with Legs and Doors - W 750 mm - 0.75 kW

### **PRODUCT FEATURES**

- Two separately controlled heat zones give you the option of operating either zone independently to provide a smaller cooking area during quiet periods as well as offering versatility when cooking two separate meals simultaneously
- 12 mm thick machined steel plate providing even heat distribution and an easy to clean surface
- The plate is fully welded into the frame to prevent leaks and places where food and carbon can build up
- 2 cooking zone to give maximum flexibility during service
- Thermostatically controlled to give accurate temperatures during the cooking process for consistent results
- · Front mounted control for easy of use during cooking







# LINCAT SILVERLINK ELECTRIC COUNTER-TOP GRIDDLE - STEEL PLATE - W 750 MM - 6.0 KW

**MODEL: GS7** 

WEIGHTS & DIMENSIONS	
Width	750 mil
Depth	620 mil
Height	330 mil
Weight	48.9 kg

SHIPPING DETAILS	
Ship Width	85.5 cm
Ship Depth	70 cm
Ship Height	63.5 cm
Ship Weight	53.79 kg
Number of Shipment Parcels	1
Shipping Origin Zip Code	LN6 3QZ, UNITED KINGDOM
Quick Ship Product	No
Returnable Item	No

### **PRODUCT CERTIFICATIONS**



ENERGY SPECS	
Primary Energy Source Type	Electricity
Electrical Amps	Single Phase 26.1/Three Phase L1=13.0; L2=13.0; L3=N/A
Electrical Voltage	230 volts/400 volts
Electrical Watts	6000
Electrical Phase	Single, Three

Kilowatts	6 kW
Number of Electrical Conductor Wires	1_
Electrical Plug Type	Hardwired
Number of Electrical Plugs	Not Applicable
Dedicated Circuit Required	Yes
Energy Saving	No

ADDITIONAL SPECIFICATIONS	
Control Type	Rotary Control Knob
Cooking Area Plate Depth	405 mm
Cooking Area Plate Width	712 mm
Cooking Plate Finish Material Type	Polished Steel
Food Production Rate	190 x 115g [4oz] burg- ers [frozen] per hour
Legs or Casters	Not Applicable
Lower Platen Surface Type (multi-select)	Smooth

Number Of Controls	2
Number of Heating Zones	2
Plate Shape	Rectangle
Plate Thickness	12 mm
Temperature Maximum	250 °C
Temperature Minimum	50 °C
Thermostat Element Location	Under Plate Mount

Lincat reserves the right to modify specifications or discontinue models without incurring obligation. Dimensions nominal.

Document Auto-Generated January 23, 2024





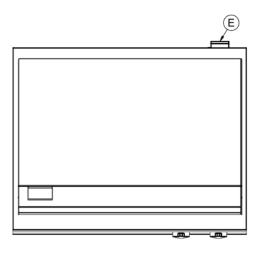


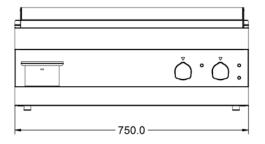
**MODEL: GS7** 

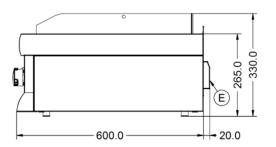
### **BIDDING SPECIFICATIONS**

Bidding Specifications Not Available.

### **TECHNICAL DRAWING**







Lincat reserves the right to modify specifications or discontinue models without incurring obligation. Dimensions nominal.

Document Auto-Generated January 23, 2024

